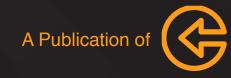


GREATEST LEAD GENERATION TIPS, TRICKS & IDEAS



The 30 Greatest Lead Generation Tips Tricks and Ideas.

THE 30 GREATEST LEAD GENERATION TIPS, TRICKS & IDEAS By Jessica Meher

Jessica is Head of Enterprise Marketing at HubSpot and author of several ebooks including "25 Website Must-haves for Generating Traffic, Leads and Sales." Jessica is responsible for helping HubSpot generate over 60 thousand leads per month and for teaching businesses how to build effective online marketing strategies.

You can reach her @jessicameher or on Linkedin.



The Kingdom.

FOLLOW JESSICA ON TWITTER @JESSICAMEHER

🚺 🕒 s

25 The 30 Greatest Lead Generation Tips Tricks and Ideas.

The Kingdom.

TABLE OF CONTENTS

Introduction	5			
Mechanics of Lead /generation				
The 30 Greatest Tips, Tricks and Ideas	7			
Chapter 1: Content and Offers	7			
Chapter 2: Calls to Action	16			
Chapter 3: Landing Pages	24			
Chaoter 4: Forms	33			
Chapter 5: Channels	38			
Conclusion	4 5			



The Kingdom.

"LEADS ARE THE METRIC THAT, AS MARKETERS, WE RELY ON, BECAUSE LEADS MEAN MONEY."

- KIPP BODNAR

Generating leads - both high in quantity and quality - is a marketers most important objective. A successful lead generation engine is what keeps the funnel full of sales prospects while you sleep. Surprisingly, only 1 in 10 marketers feel their lead generation campaigns are effective. What gives?

There can be a lot of moving parts in any lead generation campaign and often times it's difficult to know which parts need fine tuning. In this guide, we will expose the top 30 techniques marketers should utilize to increase leads and revenue. These tactics have been tested over the past 7 years and have been used by our 8,000+ customers to generate more than 9.8 million leads last year.

So what goes into a best-of-class lead generation engine? First, lets take a look into the mechanics of high performing lead generation campaigns....

The Kingdom.

THE MECHANICS OF LEAD GENERATION

Before we dive into the 30 tips, we should first cover the mechanics of lead generation. The best lead generation campaigns contain most, if not all, of these components. From a tactical perspective, a marketer needs four crucial elements to make inbound lead generation happen. These include:





An offer is a piece of content that is perceived high in value. Offers include ebooks, whitepapers, free consultations, coupons and product demonstrations.

CALL-TO-ACTION

A call-to-action (CTA) is either text, an image or a button that links directly to a landing page so people can find and download your offer. A landing page, unlike normal website pages, is a specialized page that contains information about one particular offer, and a form to download that offer.

LANDING PAGE



You can't capture leads without forms. Forms will collect contact information from a visitor in exchange for an offer.

The tips in this ebook will cover each of these elements so that each component is fully optimized to help you generate the most leads for your business. Now then, let's get started.

25 The 30 Greatest Lead Generation Tips Tricks and Ideas.

The Kingdom.

CHAPTER 1 CREATING IRRESISTIBLE OFFERS

Yes. It's one of the most powerful words in the human language. And if you think about all the things we do as marketers, it's ultimately to get people to say "yes" to our offers.

When an offer is exclusive, scarce, or in high demand, it becomes more desirable. Whether they are whitepapers, free trials, memberships, sales promotions, or downloads, these irresistible elements can overcome a lead's typical friction, doubt, or concern.

Why do these elements work? Because they trigger a physiological reaction that makes an offer more valuable. People need to perceive the value of your offer to be greater than what you're asking for in return. The higher the perception of value, the more irresistible the offer. So how do you create irresistible offers? Glad you asked....

#1 Use the Element of Scarcity

If you look at the principle of supply and demand, you'll notice that when supply is limited, demand goes up. Scarcity has a psychological influence on us, making us want something even more if there isn't enough to go around. Scarcity is great because it creates a fear of shortage, and thus a sense of urgency.

Limited Time Offers

Limited time offers are among the most popular in the scarcity category. Just think about your average car dealership. Practically every commercial is a limited time deal. "Get 0% financing before it's gone!"

Limited Quantity Offers

When something is of limited quantity, it suddenly becomes more unique or exclusive. In some studies, limited quantity or supply offers have outperformed limited-time offers. Why? Because it's hard to tell when an offer of limited quantity will suddenly become unavailable, while a time-based offer has a known end time. Limited quantity offers are great for not only getting people to say "yes" to your offer, but to avoid procrastination completely.

Limited Time and Limited Quantity

Groupon is the perfect example of using both tactics. All Groupon deals end within a certain time frame, and they limit the number of people who can buy a Groupon. That's a powerful combination. The site also packages these scarcity tactics with discounting, which is another great value-add, especially for ecommerce businesses.



#2 The Bandwagon Effect

It's a natural tendency for humans to copy one another, even without realizing it -- we like to be a part of tribes and social communities. So when we notice our social circle is doing one thing, we tend to follow suit. One great way to make an offer more valuable is to show that other people are participating in that offer.

Proof in Numbers

When possible, a great way to indicate how awesome an offer is to mention the number of people who have purchased, downloaded, signed up, or donated.

Some examples include:

- Webinars: On this page promoting our webinar with Facebook, we've stated that more than 40,000 have signed up.
- Blog Subscription: Similarly, on our blog under our "subscribe" module, it indicates over 130,000 people have subscribed. This is proof that it's a highly trustworthy and popular blog people should follow.
- Conferences: Events like SXSW and INBOUND are some of the hottest events because tons of people flock to them every year.

Just make sure your claims are not only true, but believable.



Join over **170,000** people who get fresh content from Copyblogger!

The Kingdom.


SHARE THESE TIPS

#3 Leverage Newsjacking

After Prince William and Kate Middleton got married in April of 2011, no one could stop talking about Kate's wedding dress. Within hours after the wedding, vendors began making near-identical copies or similar styles of the Stella McCartney-designed dress. Even vendors such as David's Bridal now have a "Royal" category so you can dress "just like Kate."

When something is buzz-worthy, it creates high demand. In situations like this, you can align offers with "what's hot." Companies will often leverage newsjacking for this type of technique and it works very well for offers, too.

As an example, earlier this year people couldn't stop talking about Pinterest. HubSpot capitalized on this craze by creating the first Pinterest ebook for business owners and marketers, How to Use Pinterest for Business. It quickly became one of HubSpot's most successful ebooks with more than 125,000 downloads to date. Because it was the first and only ebook available on Pinterest (and we made sure people knew that), and learning how to use Pinterest for marketing was in high demand, it made the offer more unique and thus more irresistible -- that's the power of leveraging both timing and popularity!





#4 Focus on Creating An Amazing Title

Brian Halligan, HubSpot CEO and co-founder, once said that "you can have a great offer with a bad title and no one will download it. But if you have an amazing title, suddenly everyone wants it." Yes - people do judge a book by it's cover. If your offer is a piece of content, such as a whitepaper, ebook, or presentation, put effort into creating an amazing title.

For an experiment, we changed the title of an ebook and ran an A/B test to see which one would perform better. We took the original title "The Productivity Handbook for Busy Marketers" and changed it to "7 Apps That Will Change the Way You Do Marketing."

Name	Views	Conversion Rate	Submissions	First Time Submissions	Customers
7 Apps That Will Change the Way You Do Marketing	37,636	51.7%	19,465	2,716	8
The Productivity Handbook for Busy Marketers	7,233	32.3%	2,333	310	0

As you can see, the revised version outperformed the original by 776% at generating leads (first time submissions). Not only that, but it resulted in more customers as well. If you're struggling to come up with the perfect headline, try using the Headline Analyzer Tool by Advanced Marketing Institute or read 7 Proven Headlines that Convert.



#5 Create Offers For Different Buying Stages

The most common offer I see on most websites is "Contact Us." Sure, you want all your prospects to talk to sales, but not everyone is ready. As you know, buyers are more likely to do their own research before even engaging with a sales rep. And, every prospect is at a different stage of exploration. Some may need more education than others. That's why it's important to develop different offers at different buying cycles.

Someone at the top of the buying cycle may be more interested in an informational piece like a guide or ebook, whereas someone more committed at the bottom of the cycle might be more interested in a free trial or demo. You don't need to pick and choose; create offers for each phase, and include a primary and secondary CTA to these offers on various pages throughout your site.

Middle Early Ready SHARE THESE TIPS

#6 Avoid Corporate Gobbledygook

A professional image is necessary but you still want to avoid the dreaded corporate gobbledygook. What is gobbledygook you ask? Great question.

These are jargon terms and phrases that have been over-used and abused rendering them meaningless (you'll find them mostly in the high-tech industry, but everyone is an offender at one point or another). These words are meant to add more emphasis of a particular subject but instead they make your eyes roll.

Avoid these words when describing your offers

- Next Generation
- Cutting edge
- Flexible

• Ground breaking

Best of breed

- Robust
 - Scalable
 - le •
- Easy to use

To learn more, download The Gobbledygook Manifesto ebook by David Meerman Scott

Mission critical



The Kingdom.

#7 Use High-Value Offer Formats

Not all offers are created equal. Some "formats" of offers perform better than others at converting leads. For example, what's more valuable, a whitepaper or an ebook?

Below are the type of offers, in order of performance, that generate the most amount of leads.

- Ebooks or Guides
- Templates or Presentations
- Research & Reports (ex: State of Inbound Marketing)
- Whitepapers
- Kits (multiple offers packaged together)
- Live Webinars
- On-demand Videos
- Blog (including offers in the nav or sidebar)
- Blog posts (if there is a CTA in the post)
- Middle-of-the-funnel offers: Demo Requests, Contact Sales, RFP, Etc (more sales-ready offers).

It's important to test different types of offers with your audience to determine what works for you. While ebooks score high on our list, you may find that reports, videos or other formats do better.



25 The 30 Greatest Lead Generation Tips Tricks and Ideas.

The Kingdom.

CHAPTER 2 CALLS-TO-ACTION THAT ROCK

Calls-to-action (CTA) are the secret sauce to driving people to your offers. If your CTAs aren't effective at capturing people's attention and persuading them to the click, then it makes the offer useless.


CTAs can be used on product pages (non-landing pages), in display ads, email, social media, direct mail and pretty much anywhere you can market your offer.

But not all CTAs are created equal. In a world where every brand is fighting for consumers attention, it's critical that prospects choose your offer over your competitors. In this guide, we'll uncover tips to creating CTAs that rock.

The Kingdom.

#8 Place Your CTA Where the Eye Can See

Calls-to-action do best "above the fold" - the space where your web page is viewable to the user without having to scroll down. According to heat map analysis, anything "below the fold" will only be viewed by 50% of people who visit your page. Doubling impressions on your CTAs can significantly increase your lead count.



SHARE THESE TIPS

Notice the placement of the primary CTA on the Freshbooks homepage. Two buttons for "Try it Free for 30 Days" stand out above the fold



#9 Clarity Trumps Persuasion

That is one of my favorite phrases I learned from the folks at MarketingExperiements. Often times, marketers will put more focus on being clever than clear. Be crystal clear about what offer is in your CTA. And be specific. If you're giving away a free guide, say "Download our FREE guide to X." If you're hosting a free webinar, say "Register for our FREE webinar on X." X should clearly convey a compelling benefit of receiving the offer. This is much more effective than "Download Now" or "Get a Free Article." These simply aren't specific enough.

Notice that this CTA is to promote a free ebook. There is little copy in this banner ad and a button that indicates it's clickable.



42,000+ Downloads 52-page Guide

Download eBook!



#10 Use Contrast to Make CTAs Stand Out

A call-to-action is meant to stand out, so if your CTA blends in too much with your site design, no one will notice it. You want as many eyeballs to land on that call-to-action as possible, so use contrasting colors to make the CTA stand out, and more importantly, use design to make it clear it is a clickable call-to-action.

While Evernote has a beautifully designed website, the primary call-toaction for their free trial is somewhat buried because the button is the same color as the green background. It would be worth testing to see that if a different color - such as blue, red, or orange - would result in more clicks.





'The Kingdom.

#11 Link Your CTA to a Dedicated Landing Page

This tip might seem minor, but it's incredible how often businesses miss this opportunity. Calls-to-action are meant to send visitors to a dedicated landing page where they receive a specific offer. Do not use CTAs to drive people to your homepage. Even if your CTA is about your brand or product (and perhaps not an offer like a download), still send them to a targeted landing page that is relevant to what they are looking for. If you have the opportunity to use a CTA, send them to a page that will convert them into a lead.



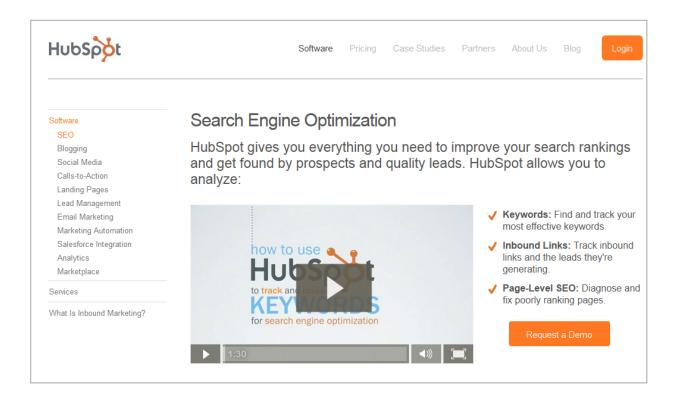
This CTA for a Twitter ebook drives visitors directly to a landing page for that ebook.



SHARE THESE TIPS

#12 Promote Offers on Product Pages

CTAs shouldn't be one size fits all. If your company offers various products or services, you may want to consider creating a different offer for each of them. Then you can place CTAs linking to each offer on the website pages that are most relevant to that offer.



In this example, a CTA for "Request a Demo" is placed on a product page. To generate more leads, we might also have a CTA for a "Free Guide to SEO," because it is related to the product offering.



'The Kingdom.

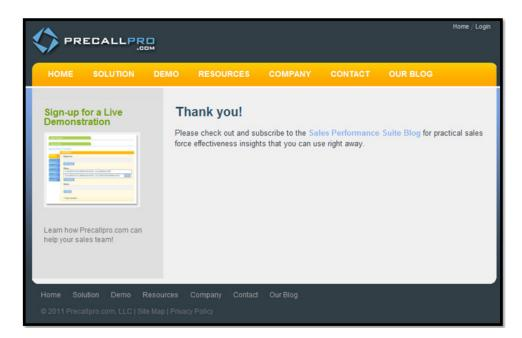
#13 Thank You Pages Are Great CTA Real Estate

Even if someone completes a form on your website (thus they've converted as a lead), don't stop there. Increasing engagement is also a top priority for marketers so that prospects turn into loyal fans.

Once someone reaches a "thank you page," the page that a visitor arrives on after completing a form, use that space as an opportunity to promote more offers and content. For example, if a visitor on hubspot.com downloads a guide on email

marketing, we can offer them another offer for a Email RFP for a chance to see a demo of our email marketing platform.

> PrecallPro, a HubSpot customer, offers a secondary call-to-action for a demonstration on their thank-you page.





25 The 30 Greatest Lead Generation Tips Tricks and Ideas.

The Kingdom.

CHAPTER 3 LANDING PAGES THAT CONVERT

Landing pages are one of the most important elements of lead generation. In fact, according to MarketingSherpa's research, landing pages are effective for 94% of B2B and B2C companies. The use of landing pages enables marketers to direct website visitors to targeted pages and capture leads at a much higher rate.

What's great about landing pages is that they direct your visitors to one particular offer without the distractions of everything else on your website. Visitors are on a landing page for one and only purpose: to complete the lead capture form.

#14 Elements of an Effective Landing Page

Landing pages, sometimes called a "Lead Capture Page," are used to convert visitors into leads by completing a transaction or by collecting contact information from them. Landing pages consist of:





#15 Remove the Main Navigation

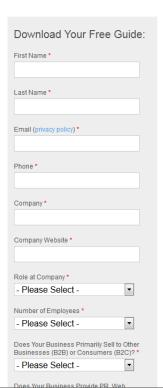
...

Once a visitor arrives on a landing page, it's your job to keep them there. If there are links on the page to move about your website, it will distract the visitor and decrease the chance of them converting on the page.

One of the best ways to increase your landing page conversion rates is to simply remove the main navigation from the page. That's it!

The Essential Step-by-Step Guide to Internet Marketing	Download Your
Learn the latest tips and tricks to online marketing by downloading the brand new edition of our most popular ebook!	Last Name *
It's back and better than ever. With over 74,000 downloads, we've completely revamped our most downloaded ebook to include the newest techniques to internet marketing.	Email (privacy policy) *
Whether you're just getting started with internet marketing or you want to brush up on the basics, this ebook can serve as your	Phone *
essential guide to setting up and implementing a successful internet marketing strategy, step by step.	Company *
This comprehensive guide will cover the following 8 essential steps to internet marketing success:	Company Website *

- 1. How to define a keyword strategy
- 2. How to optimize your website to get found
- 3. How to create blog & other marketing content
- 4. How to promote content & participate in social media
- 5. How to convert site traffic into leads
- 6. How to nurture leads with targeted messages
- 7. How to optimize your marketing for mobile
- 8. How to analyze & refine strategies



Removed main navigation

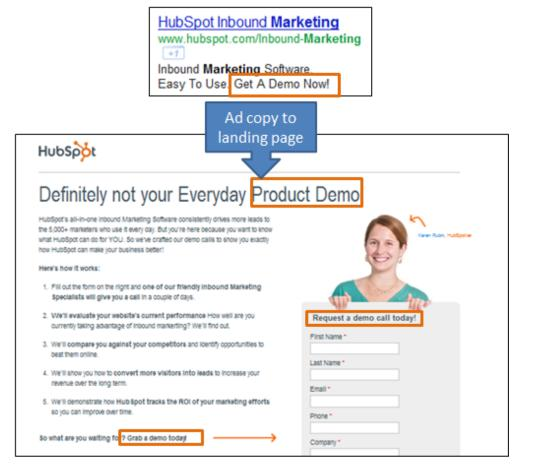
The Kingdom.





#16 Match the Headline of the Landing Page to the Corresponding CTA

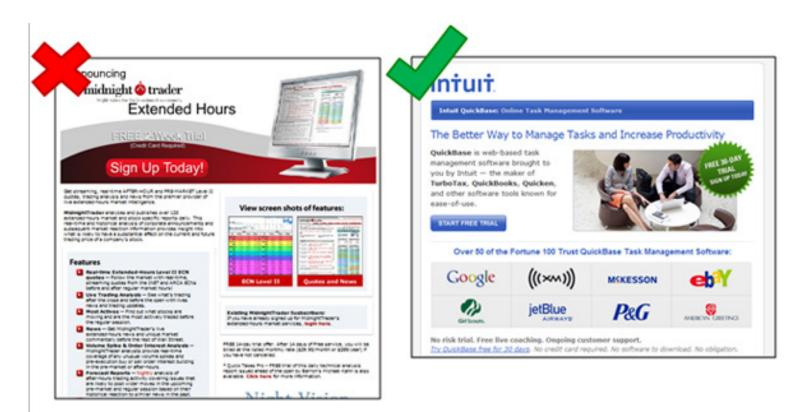
Keep your messaging consistent on both your CTA and the headline of the landing page. If people click on a link for a free offer and then find out there's a catch on the landing page, you'll instantly lose their trust. Similarly, if the headline reads differently than the CTA, it might lead to confusion, and the visitor might wonder if the CTA is linked to the wrong page.





#17 Less is More

I'm sure you're aware of the rule "keep it simple, stupid." The same applies to landing pages. A cluttered page means a distracted visitor. Be brief and to the point; it's in the offer itself where you give more information. In addition to your headline, include a brief paragraph explaining what the offer is, followed by a few bullet points outlining the benefits of the offer.



#18 Emphasize the Benefits of the Offer

Make it clear in your brief paragraph and/or bullet points what the benefits of the offer are. It's more than just listing what the offer is comprised of; it takes a bit of spin. Instead of "Includes specifications of product XYZ," say something like "Find out how XYZ can increase productivity by 50%." In other words, convey the value of your offer clearly and effectively.

This free, 52-page guide is the ultimate resource to having a killer website. You'll learn:

- How to get found online with Search Engine Optimization (SEO), including building inbound links, meta tags and more
- · Important design and usability factors you need to know
- Tips for creating awesome content that attracts and keeps visitors on your website
- Best practices for converting traffic into leads, including Calls-to-Action, Landing Pages, and Forms

🕒 Tweet This eBook 📑 Share on Facebook 🛅 Share on LinkedIn



The landing page copy tells the visitor what they will receive when downloading the offer.





#19 Encourage Social Sharing

On your landing page, don't forget to include buttons to enable your prospects to share content and offers. Include multiple social media channels as well as email, since people have different sharing preferences. When your offer is shared more, more people land on the page, and therefore more people fill out your form and become leads!

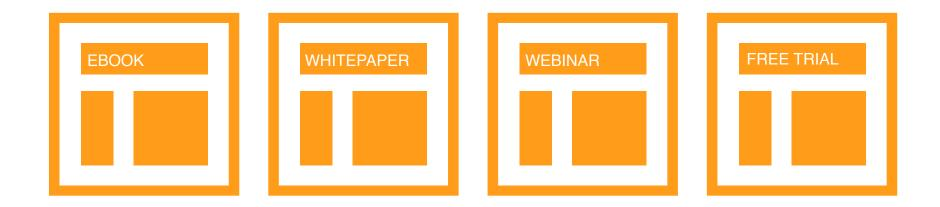
Social media sharing buttons are prominately displayed on the page.

Free Ebook: How to Use Pinterest			
	Download Your Free Copy		
for Business	First Name *		
Ik 4,233 2,337 C 3.9k Q +1 Tweet Share E-mail	Last Name *		
Learn how to increase traffic, leads and sales by reaching more than 11 million people on Pinterest. Pinterest isn't just another social media network.	Email (privacy policy) *		
What appears to be the fastest-growing social media site <i>ever</i> has become a huge traffic referral (arguably, more powerful than Google+) for <i>all businesses</i> . An increasing number of companies are leveraging the platform to reach a new audience, increase visits to their websites, and generate leads or retail sales. And guess what?	Company *		
Download this free, 43-page ebook and learn:	Role at Company *		
 How Pinterest works and top reasons you should be using it 			
How to create a Pinterest account and grow followers	Number of Employees *		



#20 More Landing Pages Equal More Leads

According to a recent marketing benchmarks report, companies see a 55% increase in leads by increasing landing pages from 10 to 15. The more content, offers, and landing pages you create, more opportunities to generate more leads for your business.





25 The 30 Greatest Lead Generation Tips Tricks and Ideas.

The Kingdom.

CHAPTER 4 OPTIMIZED FORMS

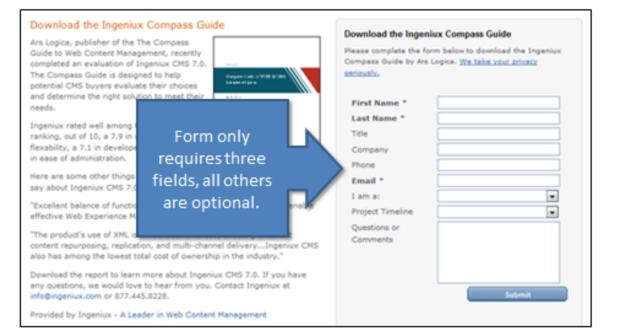
Forms are the key to a landing page. Without them, there is no way to "convert" a visitor into a lead. Forms come in handy when it's time for people to sign-up, subscribe to your site or download an offer.

The following tips will uncover how to build great landing page forms.

#21 The Right Form Length

You might be wondering how much or how little information you should require with a form. There is no magic answer when it comes to how many fields your form should contain but the best balance would be to collect only the information you really need.

The fewer fields you have in a form, the more likely you will receive more conversions. This is because with each new field you add to a form, it creates friction (more work for the visitor) and fewer conversions. A longer form looks like more work and sometimes it will be avoided all together. But on the other hand, the more fields you require, the better quality those leads might be. The best way to determine what works best is to test it.



The Kingdom.



#22 To Submit or Not to Submit

That is the question most of your visitors are asking. One of the best ways to increase form conversion rates is to simply NOT use default word on your button: "SUBMIT."

If you think about it, no one wants to "submit" to anything. Instead, turn the statement into a benefit that relates to what they are getting in return.

For example, if the form is to download a brochure kit, the submit button should say, "Get Your Brochure Kit." Other examples include "Download whitepaper," "Get your free ebook," or "Join our Newsletter."

Another helpful tip, make the button big, bold and colorful. Make sure it looks like a button (usually beveled and appears "clickable").

First	Name *
Last I	Name *
Comp	any *
Emai	*
	n up for the Marketing licrosoft CRM etter
Sub	mit

Request a Demonstration


The Kingdom.



#23 Reduce Anxiety With Proof-Elements

People are more resistant to give up their information these days, especially because of the increase in spam. There are a few different elements you can add to the form or landing page to help reduce a visitor's anxiety to complete the form:

- Add a privacy message (or link to your privacy policy) that indicates their email will not be shared or sold.
- If your form requires sensitive information, include security seals, a BBB rating, or certifications so that visitors know their information is safe and secure.
- Adding testimonials or customer logos is another great to indicate social proof. For example, if your offer was for a Free Trial, you may want to include a few customer testimonials about your product or service.





#24 Make the Form Appear Shorter

Sometimes people won't fill out a form just because it "looks" long and time-consuming. If your form requires a lot of fields, try making the form look shorter by adjusting the styling.

For example, reduce the spacing in between fields or align the titles to the left of each field instead of above it so that the form appears shorter. If the form covers less space on the page, it may seem as if you're asking for less.

A	Name:*		В	Name:*
	Email*			
	Company*			Email*
	Phone*			Company*
	\bigcirc			
	Both forms have the same amount of fields, but version A might look shorter than B on the page.			Phone*



25 The 30 Greatest Lead Generation Tips Tricks and Ideas.

The Kingdom.

CHAPTER 5 MULTI-CHANNEL LEAD GENERATION

Your website isn't a silo. Marketers must utilize many other channels in order to maximize their lead generation efforts. In this sense, a channel might be a retail store, a website, a social media platform, an email, or a text message. The objective is to make it easy for buyers to research, evaluate and purchase products in any way that is most appropriate for them. It's all about having the right marketing mix.

In this last chapter, we will briefly cover a few channels that help businesses generate the most amount of leads.

An example of a CTA at the

bottom of a HubSpot blog post. The offer matches

the content of the post for

relevance.

#25 Blogging Brings in the Leads

According to HubSpot's recent Benchmarks report, companies that blog 6-8 times per month double their lead volume. This proves that blogging is a highly effective channel for lead generation.

In every blog post, include hyperlinks to landing pages within the copy of the post, as well as a prominent call-to-action.

How much effort do you put into linking your blog post content? Do any of these results surprise you? Have you seen different results on your own blog?

Image credit: Articulate Matter







#26 Email Marketing

Many businesses may think that email marketing is only best used when communicating with existing prospects and customers. Not so! Email can be a great channel for new lead generation. Here are some ways you can use email to generate more new prospects:

- Focus on an opt-in strategy. If you're buying email lists and spamming your prospects, no one will want to share your email with others. They will only want to unsubscribe! The first step to email lead generation is to make sure you have happy subscribers that enjoy receiving emails from you.
- Send people valuable offers. If you send really interesting or valued offers - whether it's downloads, discounts or educational content - people will more likely share your emails with their friends or colleagues.
- Give people the tools to share. Don't forget to add a "Forward to a Friend" link or social media sharing buttons within each email so people are encouraged to pass it on.

Simple email promoting a valuable offer that includessocial media sharing buttons.



HubSpot

Hi there,

In 2012, the world of marketing underwent major changes. We saw the rise of Pinterest, the growth of big data, an aggressive political ad war, and Facebook's 1 Billionth user, to name a few.

But what's in store for the next year? Download this new guide, <u>20</u> <u>Must-Know Marketing Trends & Predicitions for 2013</u>, to gaze into the future of marketing.

Read the 20 Marketing Trends

Download this guide to hear predictions from industry analyst and thought leaders, such as:

- Rand Fishkin, SEOmoz founder and CEO
- Brian Halligan, HubSpot co-founder and CEO
- David Meerman Scott, Best-Selling Author
- Greg Alexander, Sales Benchmark Index CEO
- David Raab, Gleanster Research Director

Enjoy, Jessica



Jessica Meher Head of Enterprise Marketing HubSpot

SHARE THESE TIPS









#27 Social Media

Social media isn't just for liking funny pictures or tweeting what you ate for breakfast. Social media is an emerging channel that many businesses are taking advantage of. Here are some great tips for generating leads on social networks.

- Build a loyal following. Building a relationship with potential customers is a critical first step. Social media connections are really about people-to-people, not always company-to-individual. Get to know your audience online, communicate and share information. In order to generate leads, you need to have human interaction with others.
- Remember, social media is a dialogue. Companies that only use social media to blast out messages about themselves aren't using social channels effectively. The goal is to interact with others and be helpful. When you share content on social media, don't always post something that relates to your company. Share links to other interesting things you've found online. People will be very thankful you are noticing their work, too!
- Influence connections for content sharing. Publishing and sharing content that directs traffic to targeted landing pages is the single biggest lever to increase lead generation through social media. Share your new content offers by posting links to landing pages, and in addition, share blog posts, discounts, and other great resources.



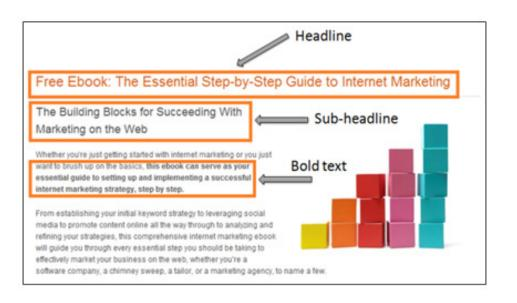
#28 Organic Search

While promoting your offers in many channels is crucial for lead generation, it's also equally important to make it easy for people to find your landing pages through search engines. To do this, you need to apply search engine optimization (SEO) best practices to your landing pages, such as:

- Pick a primary keyword for each landing page and focus on optimizing that page for that word. If you oversaturate a page with too many keywords, the page will lose its importance and authority because search engines won't have a clear idea of what the page is about.
- Place your primary keywords in your headline and sub-headline. These areas of content have greater weight to search engines.
- Include the keywords in the body content but don't use them out of context. Make sure they are relevant with the rest of your content.
- Include keywords in the file name of images (e.g. mykeyword. jpg) or use them in the ALT tag.

Example of a clean URL containing primary keywords:

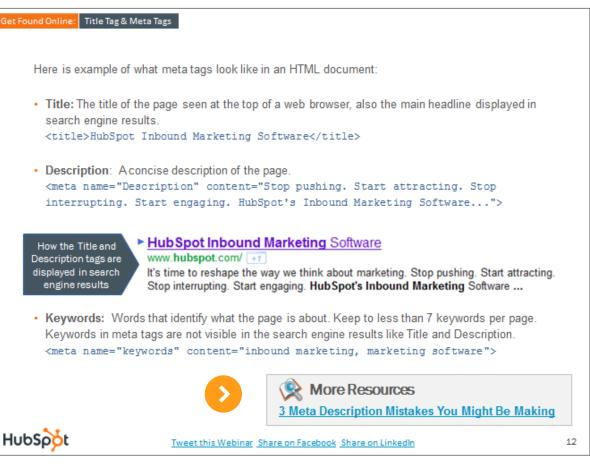
http://www.hubspot.com/internet-marketing-company/



#29 Use Links and CTAs within Offers

Your offers themselves are great channels for lead generation. For example, in this ebook I have included links to other content offers you can download. As people share this ebook, they may discover other resources that we offer by the links within the content.

Within this ebook "25 Website Must-Haves," are links to other ebooks and guides.



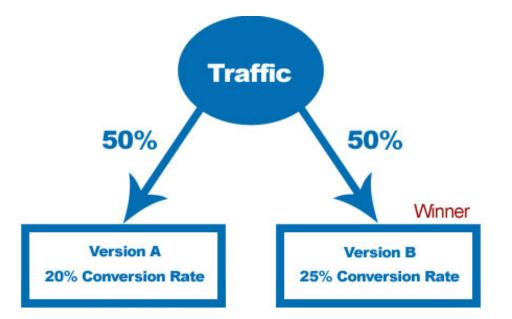
'The Kingdom.

40. The 30 Greatest Lead Generation Tips Tricks and Ideas.

#30 A/B Testing

While this isn't a channel per say, it is a great way to increase leads across all channels and tactics. A/B testing can be used in calls-to-action, landing pages, email marketing, advertising, and more. According to HubSpot research, A/B testing your landing pages and other assets can help you generate up to 40% more leads for your business. When done correctly, A/B testing can provide a huge competitive advantage for your company.

To learn more, download An Introduction to Using A/B Testing for Marketing Optimization.



The Kingdom.



CONCLUSION

Generating leads online has the power to transform your marketing. Using great offers, calls-to-action, landing pages and forms - while promoting them in multi-channel environments - can reduce your cost-per-lead while delivering higher quality prospects to your sales team.

The basics herein are just the beginning. This guide contains many best practices for every aspects of lead generation to help bolster your conversion rates, but these tactics are only the tip of the iceberg. Continue to tweak and test each step of your inbound lead generation process in an effort to improve lead quality and increase revenue.

Now go, young grasshopper, on your way to becoming a lead generation master.

ABOUT US

The Kingdom was founded in 2009. We offer a unique fusion of business experience and creative flair. By providing high quality advertising and industry-leading marketing solutions, we help our clients achieve their objectives.

Our foremost objective is to create effective branded campaigns that reach the intended audience in every instance. We want our work to provoke conversation, become popular culture and create a reaction.



Liked what you read? Why not sign up for a free Inbound Marketing Assessment?

